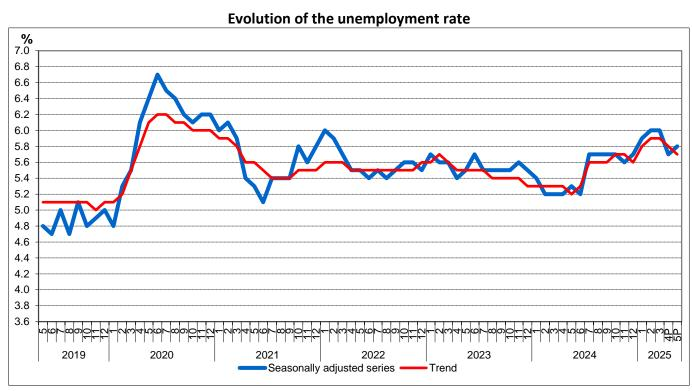
No. 169 / July 2, 2025

Area: ILO* unemployment

In May 2025, the seasonally adjusted unemployment rate was estimated at 5.8%

- In May 2025, the seasonally adjusted unemployment rate** was estimated at 5.8%, increasing by 0.1 percentage points as compared to April 2025.
- Men's unemployment rate was higher than that of women with 0.3 percentage points.

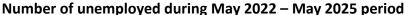


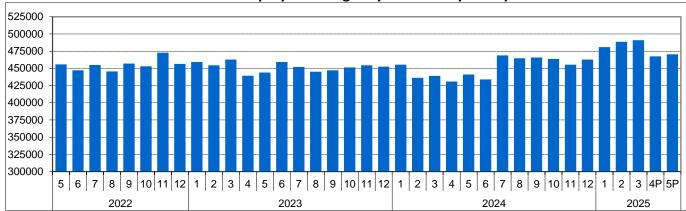
^P Provisional data - according to data revising policy (see point 6 in <u>Methodological explanations</u>). Chart data (xls)

The number of unemployed (aged 15-74 years) estimated for May 2025 was of 470.5 thousand persons:

- increasing as compared to the previous month (467.4 thousand persons);
- increasing as compared to the same period of the previous year (441.1 thousand persons).

^{*} according to the standards of International Labour Office, the data being obtained by the Household Labour Force Survey - (see points 1 and 3 in Methodological explanations).





^P Provisional data - according to data revising policy (see point 6 in <u>Methodological explanations</u>). Chart data (xls)

According to the breakdown by gender, men's unemployment rate was with 0.3 percentage points higher than that of women (the values concerned are 5.9% for men and 5.6% for women).

The high level of the unemployment rate among young people (15-24 years old) of 24.8%, registered between January and March 2025 still holds attention.

Unemployment rate by gender (%)

	2024								2025				
	May	Jun.	Jul.	Aug.	Sept.	Oct.	Nov.	Dec.	Jan.	Feb.	Mar.	Apr. ^P	May ^P
Total													
15-74 years	5.3	5.2	5.7	5.7	5.7	5.7	5.6	5.7	5.9	6.0	6.0	5.7	5.8
15-24 years	22.9	22.9	26.7	26.7	26.7	26.3	26.3	26.3	24.8	24.8	24.8		
25-74 years	4.1	4.1	4.3	4.2	4.2	4.3	4.2	4.3	4.7	4.8	4.9	4.5	4.6
Male													
15-74 years	5.5	5.5	6.2	6.2	6.2	5.9	5.7	5.9	5.9	5.9	5.9	6.0	5.9
15-24 years	21.7	21.7	27.1	27.1	27.1	26.3	26.3	26.3	22.2	22.2	22.2		
25-74 years	4.3	4.5	4.6	4.6	4.6	4.4	4.2	4.4	4.8	4.8	4.8	4.7	4.7
Female													
15-74 years	5.0	4.7	5.1	5.0	5.1	5.4	5.4	5.3	5.9	6.1	6.2	5.5	5.6
15-24 years	24.9	24.9	26.0	26.0	26.0	26.3	26.3	26.3	28.7	28.7	28.7		
25-74 years	3.8	3.6	3.8	3.7	3.6	4.1	4.0	4.1	4.6	4.7	4.9	4.2	4.3

P Provisional data - according to data revising policy (see point 6 in Methodological explanations).

Table data (xls)

The unemployment rate of adult persons (aged 25-74 years) was estimated at 4.6% for May 2025 (4.7% in that of men's and 4.3% in the case of women).

The number of unemployed aged 25-74 years accounted for 74.1% of the total number of unemployed estimated for May 2025.

Additional information:

For an accurate interpretation of the indicators, please see the Methodological explanations.

Monthly data on the number of unemployed and the unemployment rate compiled according to international definition (ILO - International Labour Office) can also be obtained from the publication "Monthly Statistical Bulletin No. 5/2025". Data will be available in the TEMPO database starting with the 2nd of July 2025.

The next press release which will include the estimates for June 2025 will be issued on the 31st of July 2025.

Press release archive: https://insse.ro/cms/en/comunicate-de-presa-view.

Directorate of European Affairs, International Cooperation and Communication

e-mail: biroupresa@insse.ro

Tel: +4021 3181869

^{.. -} Unavailable data.

^{**} The **unemployment rate** is the share of the unemployed in the active population.